## IS-LABEL: an Independent-Set based Labeling Scheme for Point-to-Point Distance Querying

Ada Wai-Chee Fu, Huanhuan Wu, James Cheng Dept. of Computer Science and Engineering The Chinese University of Hong Kong adafu,hhwu,jcheng@cse.cuhk.edu.hk Raymond Chi-Wing Wong
Dept. of Computer Science and Engineering
Hong Kong University of Science & Technology
raywong@cse.ust.hk

## **ABSTRACT**

We study the problem of computing shortest path or distance between two query vertices in a graph, which has numerous important applications. Quite a number of indexes have been proposed to answer such distance queries. However, all of these indexes can only process graphs of size barely up to 1 million vertices, which is rather small in view of many of the fast-growing real-world graphs today such as social networks and Web graphs. We propose an efficient index, which is a novel labeling scheme based on the independent set of a graph. We show that our method can handle graphs of size orders of magnitude larger than existing indexes.

#### 1. INTRODUCTION

Computing the shortest path or distance between two vertices is a basic operation in processing graph data. The importance of the operation is not only because of its role as a key building block in many algorithms but also of its numerous applications itself. In addition to applications in transportation, VLSI design, urban planning, operations research, robotics, etc., the proliferation of network data in recent years has introduced a broad range of new applications. For example, social network analysis, page similarity measurement in Web graphs, entity relationship ranking in semantic Web ontology, routing in telecommunication networks, context-aware search in social networking sites, to name but a few.

In many of these new applications, however, the size of the underlying graph is often in the scale of millions to billions of vertices and edges. Such large graphs are becoming more and more common, some of the well-known ones include Web graphs, various social networks (e.g., Twitter, Facebook, LinkedIn), RDF graphs, mobile phone networks, SMS networks, etc. Computing shortest path or distance in these large graphs with conventional algorithms such as Dijkstra's algorithm or simple BFS may result in a long running time that is not acceptable.

For computing shortest path or distance between two points in a road network, many efficient indexes have been proposed [1, 2, 4, 9, 16, 17, 30, 31, 32]. However, these works apply unique properties of road networks and hence are not applicable for other graphs/networks that are not similar to road networks. In recent

Permission to make digital or hard copies of all or part of this work for personal or classroom use is granted without fee provided that copies are not made or distributed for profit or commercial advantage and that copies bear this notice and the full citation on the first page. To copy otherwise, to republish, to post on servers or to redistribute to lists, requires prior specific permission and/or a fee.

Copyright 20XX ACM X-XXXXX-XX-X/XX/XX ...\$10.00.

years, a number of indexes have been proposed to process distance queries in general sparse graphs [12, 15, 16, 22, 34, 38, 40]. However, as we will discuss in details in Section 7, these indexes can only handle relatively small graphs due to high index construction cost and large index storage space. As a reference, the largest real graphs tested in these works have only 581K vertices with average degree 2.45 [12], and 694K vertices with average degree 0.45 [22], while most of the other real graphs tested are significantly smaller.

We propose a new index for computing shortest path or distance between two query vertices and our method can handle graphs with hundreds of millions of vertices and edges. Our index, named as **IS-Label**, is designed based on a novel application of the *independent set* of a graph, which allows us to organize the graph into layers that form a hierarchical structure. The hierarchy can be used to guide the shortest path computation and hence leads to the design of effective vertex labels (i.e., the index) for distance computation. We highlight the main contributions of our paper as follows.

- We propose an efficient index for answering shortest path or distance queries, which can handle graphs up to orders of magnitude larger than those tested in the existing works [12, 15, 16, 22, 34, 38, 40]. None of these existing works can handle even the medium-sized graphs that we tested.
- We design an effective labeling scheme such that the label size remains small even if no optimization (mostly NP-hard) is applied as in the existing labeling schemes.
- Our index naturally lends itself to the design of simple and efficient algorithms for both index construction and query processing.
- We develop I/O-efficient algorithms to construct vertex labels in large graphs that cannot fit in main memory.
- We verify both the efficiency and scalability of our method for processing distance queries in large real-world graphs.

**Organization.** Section 2 defines the problem and basic notations. Sections 3 and 4 present the details of index design, and Section 5 describes the algorithms. Section 6 reports the experimental results. Section 7 discusses the limitations of existing works. Section 8 discusses handling path queries and Section 9 concludes the paper.

#### 2. NOTATIONS

We focus our discussion on weighted, undirected simple graphs. Let  $G=(V_G,E_G,\omega_G)$  be such a graph, where  $V_G$  is the set of vertices,  $E_G$  is the set of edges, and  $\omega_G:E_G\to\mathbb{N}^+$  is a function that assigns to each edge a positive integer as its weight. We denote

the weight of an edge (u, v) by  $\omega(u, v)$ . The size of G is defined as  $|G| = (|V_G| + |E_G|)$ .

We define the set of *adjacent* vertices (or *neighbors*) of a vertex v in G as  $adj_G(v) = \{u : (u, v) \in E_G\}$ , and the *degree* of v in G as  $deg_G(v) = |adj_G(v)|$ .

We assume that a graph is stored in its adjacency list representation, where each vertex is assigned a unique vertex ID and vertices are ordered in ascending order of their vertex IDs.

Given a path p in G, the length of p is defined as  $len(p) = \sum_{e \in p} \omega_G(e)$ , i.e., the sum of the weights of the edges on p. Given two vertices  $u, v \in V_G$ , the *shortest path* from u to v, denoted by  $SP_G(u,v)$ , is a path in G that has the minimum length among all paths from u to v in G. We define the distance from u to v in G as  $dist_G(u,v) = len(SP_G(u,v))$ . We define  $dist_G(v,v) = 0$  for any  $v \in V_G$ .

**Problem definition:** we study the following problem: given a static graph  $G = (V_G, E_G, \omega_G)$ , construct a disk-based index for processing point-to-point (**P2P**) shortest path distance queries, i.e., given any pair of vertices  $(s,t) \in (V_G \times V_G)$ , find  $dist_G(s,t)$ .

We focus on *sparse graphs*, which are prevalent in real world. We focus our discussion on undirected graphs, and will also show that our index can be extended to handle directed graphs in Section 4.3. We will also discuss computing the actual path in Section 8, which is a fairly simple extension with some extra bookkeeping.

# 3. QUERYING DISTANCE BY VERTEX HIERARCHY

In this section, we present our main indexing scheme, which consists of the following components:

- A layered structure of vertex hierarchy constructed from the input graph.
- A vertex labeling scheme developed from the vertex hierarchy.
- Query processing using the set of vertex labels.

We discuss each of these three components in Sections 3.1 to 3.3.

#### 3.1 Construction of Vertex Hierarchy

The main idea of our index is to assign hierarchy to vertices in an input graph G so that we can use the vertex hierarchy to compute the vertex labels, which are then used for querying distance.

To create hierarchies for vertices in G, we construct a layered hierarchical structure from G. To formally define the hierarchical structure, we first need to define the following two important properties that are crucial in the design of our index:

- Vertex independence: given a graph  $H = (V_H, E_H, \omega_H)$ , and a set of vertices I, we say that I maintains the vertex independence property with respect to H if  $I \subseteq V_H$  and  $\forall u, v \in I, (u, v) \notin E_H$ , i.e., I is an independent set of H.
- **Distance preservation**: given two graphs  $H_1 = (V_{H_1}, E_{H_1}, \omega_{H_1})$  and  $H_2 = (V_{H_2}, E_{H_2}, \omega_{H_2})$ , we say that  $H_2$  maintains the distance preservation property with respect to  $H_1$  if  $\forall u, v \in V_{H_2}$ ,  $dist_{H_2}(u, v) = dist_{H_1}(u, v)$ .

While distance preservation is essential for processing distance queries, vertex independence is critical for efficient index construction as we will see later when we introduce the index.

We now formally define the layered hierarchical structure, followed by an illustrating example.

DEFINITION 1 (VERTEX HIERARCHY). Given a graph  $G = (V_G, E_G, \omega_G)$ , a vertex hierarchy structure of G is defined by a pair  $(\mathbb{L}, \mathbb{G})$ , where  $\mathbb{L} = \{L_1, \ldots, L_h\}$  is a set of vertex sets and  $\mathbb{G} = \{G_1, \ldots, G_h\}$  is a set of graphs such that:

- $V_G = L_1 \cup \ldots \cup L_h$ , and  $L_i \cap L_j = \emptyset$  for  $1 \le i < j \le h$ ;
- For 1 ≤ i ≤ h, each L<sub>i</sub> maintains the vertex independence property with respect to G<sub>i</sub>, i.e., L<sub>i</sub> is an independent set of G<sub>i</sub>;
- $G_1 = G$ , and for  $2 \le i \le h$ , let  $G_i = (V_{G_i}, E_{G_i}, \omega_{G_i})$ , then  $V_{G_i} = (V_G L_1 ... L_{i-1})$ , whereas  $E_{G_i}$  and  $\omega_{G_i}$  satisfy the condition that  $G_i$  maintains the distance preservation property with respect to  $G_{i-1}$ .

Intuitively,  $\mathbb{L}$  is a *partition* of the vertex set  $V_G$  and represents a vertex hierarchy, where  $L_i$  is at a lower hierarchical level than  $L_j$  for i < j. Meanwhile, each  $G_i \in \mathbb{G}$  preserves the distance information in the original graph G, as shown by the following lemma.

LEMMA 1. For all  $u,v \in V_{G_i}$ , where  $1 \leq i \leq h$ ,  $dist_{G_i}(u,v) = dist_{G_i}(u,v)$ .

PROOF. Since for any  $u,v\in V_{G_i},\,u,v\in V_{G_j}$  for  $1\leq j\leq i$ . Thus, we have  $dist_{G_i}(u,v)=dist_{G_{i-1}}(u,v)=\ldots=dist_{G_1}(u,v)=dist_{G}(u,v)$  since each  $G_i$  maintains the distance preservation property with respect to  $G_{i-1}$  for  $1\leq i\leq k$ .

We use the following example to illustrate the concept of vertex hierarchy.

EXAMPLE 1. Figure 1 shows a given graph G and the vertex hierarchy of G. We assume that each edge in G has unit weight except for (e, f), which has a weight of G. It is obvious that the set G, G, if forms an independent set in G, similarly G, G, in G and G in G. It is easy to see that G preserves all distances in G, we shall explain the addition of edge G, if weight G is added to G. G consists of a single edge G, G of weight G. Let G consists of a single vertex G, G in G is G.

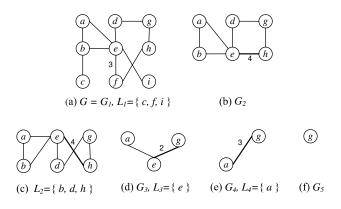


Figure 1: A vertex hierarchy

The distance preservation property can be maintained in  $G_i$  with respect to  $G_{i-1}$  as follows. First, we require the subgraph of  $G_{i-1}$  induced by the vertex set  $V_{G_i}$  to be in  $G_i$  (i.e.  $(u,v) \in E_{G_i}$  iff  $(u,v) \in E_{G_{i-1}}$  for  $u,v \in V_{G_i}$ ). Then, we create a set of additional edges, called **augmenting edges**, to be included into  $E_{G_i}$  as

follows. For any vertex  $v \in L_{i-1}$  (thus  $v \notin V_{G_i}$  according to Definition 1), if  $u, w \in V_{G_i}$ ,  $(u, v) \in E_{G_{i-1}}$  and  $(v, w) \in E_{G_{i-1}}$ , then an augmenting edge (u, w) is created in  $G_i$  with  $\omega_{G_i}(u, w) = \omega_{G_{i-1}}(u, v) + \omega_{G_{i-1}}(v, w)$ . If (u, w) already exists in  $G_i$ , then  $\omega_{G_i}(u, w) = \min(\omega_{G_{i-1}}(u, w), \omega_{G_{i-1}}(u, v) + \omega_{G_{i-1}}(v, w))$ . An edge in  $G_i$  with updated weight is also called an augmenting edge. For example, in Figure 1, in  $G_3$ , dist(e, g) can be preserved by creating an augmenting edge (e, g) with  $\omega(e, g) = 2$ . Edge (e, h) is also added according to our process above. Note that  $dist_{G_1}(e, h) = 3$ , which can be preserved in  $G_2$  without adding (e, h), but we leave (e, h) there to avoid costly distance querying needed to exclude (e, h).

The following lemma shows the correctness of constructing  $G_i$  from  $G_{i-1}$  as discussed above.

LEMMA 2. Constructing  $G_i$  from  $G_{i-1}$ , where  $2 \le i \le h$ , by adding augmenting edges to the induced subgraph of  $G_{i-1}$  by  $V_{G_i}$ , maintains the distance preservation property with respect to  $G_{i-1}$ .

PROOF. According to Definition 1,  $L_{i-1}$  is the only set of vertices that are in  $G_{i-1}$  but missing in  $G_i$ . For any two vertices s and t in  $G_i$ , suppose that the shortest path (in  $G_{i-1}$ ) from s to t,  $SP_{G_{i-1}}(s,t)$  does not pass through any vertex in  $L_{i-1}$ , then the distance between s and t in  $G_{i-1}$  is trivially preserved in  $G_i$ . Next suppose  $SP_{G_{i-1}}(s,t)$  passes through some vertex  $v \in L_{i-1}$ . Let  $SP_{G_{i-1}}(s,t) = \langle s, \ldots, u, v, w, \ldots, t \rangle$ . Then, we must have the augmenting edge (u,w) created in  $G_i$  with  $\omega_{G_i}(u,w) = \omega_{G_{i-1}}(u,v) + \omega_{G_{i-1}}(v,w)$ , or  $\omega_{G_i}(u,w) = \min(\omega_{G_{i-1}}(u,w),\omega_{G_{i-1}}(u,v) + \omega_{G_{i-1}}(v,w))$  if (u,w) already exists in  $G_i$ . Therefore, the distance (in  $G_{i-1}$ ) between any two vertices is preserved in  $G_i$ .  $\square$ 

In addition to the distance preservation property that is required for answering distance queries, the proof also gives a hint on why we require each  $L_i$  to be an independent set of  $G_i$ . Since there is no edge in  $G_{i-1}$  between any two vertices in  $L_{i-1}$ , to create an augmenting edge (u,w) in  $G_i$  we only need to do a self-join on the neighbors of the vertex  $v \in L_{i-1}$ . Thus, the search space is limited to 2 hops from each vertex. On the contrary, if an edge can exist between two vertices in  $L_{i-1}$ , then to preserve the distance the search space is at least 3 hops from each vertex, which is significantly larger than the 2-hop search space in practice. This is crucial for processing a large graph that cannot fit in main memory as we may need to scan the graph many times to perform the join, as we will see in Section 5.

#### 3.2 Vertex Labeling

With the vertex hierarchy  $(\mathbb{L}, \mathbb{G})$ , we now describe a labeling scheme that can facilitate fast computation of P2P distance. We first define the following concepts necessary for the labeling.

- Level number: each vertex  $v \in V_G$  is assigned a level number, denoted by  $\ell(v)$ , which is defined as  $\ell(v) = i$  iff  $v \in L_i$ .
- Ancestor: a vertex  $u \in V_G$  is an ancestor of a vertex v if there exists a sequence  $S = \langle v = w_1, w_2, ..., w_p = u \rangle$ , such that  $\ell(w_1) < \ell(w_2) < ... < \ell(w_p)$ , and for  $1 \le i < p$ , the edge  $(w_i, w_{i+1}) \in E_{G_j}$  where  $j = \ell(w_i)$ . Note that v is an ancestor of itself. If u is an ancestor of v, then v is a descendant of u.

EXAMPLE 2. In our example in Figure 1, the level numbers of c, f, i are 1, that of b, d, h are 2, that of e is 3. The ancestors of f will be e, h, a, g, since (f, e) and (f, h) are in  $G_1$ , (h, g) is in  $G_2$ , and (e, a), (e, g) are in  $G_3$ . Note that d is not an ancestor

of f since in the path  $\langle f, e, d \rangle$ ,  $\ell(e) = 3$  while  $\ell(d) = 2$ . The ancestor-descendant relationships are shown in Figure 2(a).

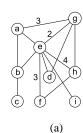
We now define vertex label as follows.

DEFINITION 2 (VERTEX LABEL). The **label** of a vertex  $v \in V_G$ , denoted by LABEL(v), is defined as  $LABEL(v) = \{(u, dist_G(v, u)) : u \in V_G \text{ is an ancestor of } v\}$ .

To compute LABEL(v) for all  $v \in V_G$ , we need to compute the distance from v to each of v's ancestors. This is an expensive process which cannot be scaled to process large graphs. To address this problem, we define a relaxed vertex label that requires only an upper-bound, d(v,u), of  $dist_G(v,u)$  and show that d(v,u) suffices for answering distance queries.

DEFINITION 3 (RELAXED VERTEX LABEL). The **relaxed label** of a vertex  $v \in V_G$ , denoted by label(v), is a set of "(u,d(v,u))" pairs computed by the following procedure: For each  $v \in V_G$ , we first include (v,0) in label(v) and mark v. Then, we add more entries to label(v) recursively as follows. Take a marked vertex v that has the smallest level number  $\ell(u)$ , and unmark v. Let  $\ell(v) = v$ . For each  $v \in adj_{G_j}(v)$ , where  $\ell(v) > v$  and v and

As for LABEL(v), label(v) contains entries for all ancestors of v. In Section 5, we will show that the new definition facilitates the design of an I/O-efficient algorithm for handling large graphs. Here, we further illustrate the concept using an example, and then prove that label(v) can indeed be used instead of LABEL(v) to correctly answer P2P distance queries in the following subsection.



label(c)	$\{(a,2),(b,1),(c,0),(e,2),(g,4)\}$
label(f)	$\{(a,4),(e,3),(f,0),(g,5),(h,1)\}$
label(i)	$\{(a,2),(e,1),(g,3),(i,0)\}$
label(b)	$\{(a,1),(b,0),(e,1),(g,3)\}$
label(d)	$\{(a,2),(d,0),(e,1),(g,1)\}$
label(h)	$\{(a,5),(e,4),(g,1),(h,0)\}$
label(e)	$\{(a,1),(e,0),(g,2)\}$
label(a)	$\{(a,0),(g,3)\}$
label(g)	$\{(g,0)\}$
	(b)

Figure 2: Labeling for the example in Figure 1

EXAMPLE 3. For our example in Figure 1, the ancestor relationships are shown in Figure 2(a), where all edges have unit weights unless indicated otherwise. The labeling starts with  $L_1$ , for vertices c, f, i, next  $L_2$  vertices b, d, h are labeled, followed by  $L_3 = \{e\}, L_4 = \{a\}, \text{ and } L_5 = \{g\}.$  Consider the labeling for vertex c, first, (c,0) is included, since  $adj_G(c) = \{b\}$ , (b,1)is added to label(c) and b is marked. b is unmarked by checking its neighbors a and e in  $G_2$ , and we include both (a, 2), (e, 2) into label(c), a and e are marked. e is at level 3 and is unmarked next.  $adj_{G_3}(e) = \{a, g\}$ , we add (g, 4) to label(c). Then a is unmarked, its only neighbor g in  $G_4$  is already in label(c), d(c,g) is not updated. q is marked. Finally q is unmarked, since q has no neighbor in  $G_5$ , no further processing is required. The labels for all vertices are shown in Figure 2(b). Note that d(h, e) = 4 in label(h), while  $dist_G(h,e) = 3$ , hence  $d(h,e) > dist_G(h,e)$ . In general the distance value in a label entry can be greater than the true distance.

### 3.3 P2P Distance Querying

We now discuss how we use the vertex labels to answer P2P distance queries. We first define the following label operations used in query processing.

- Vertex extraction:  $\mathcal{V}[label(v)] = \{u: (u, d(v, u)) \in label(v)\}.$
- Label intersection:  $label(u) \cap label(v) = \mathcal{V}[label(u)] \cap \mathcal{V}[label(v)].$

The above two operations apply in the same way to LABEL(.). Given a P2P distance query with two input vertices, s and t, let  $\mathbb{X} = label(s) \cap label(t)$ , the query answer is given as follows.

$$dist_G(s,t) = \begin{cases} \min_{w \in \mathbb{X}} \{ d(s,w) + d(w,t) \} & \text{if } \mathbb{X} \neq \emptyset \\ \infty & \text{if } \mathbb{X} = \emptyset \end{cases}$$
 (1)

In Equation 1, we retrieve d(s, w) and d(t, w) for each  $w \in X$  from label(s) and label(t), respectively. We give an example of answering P2P distance queries using the vertices labels as follows.

EXAMPLE 4. Consider the example in Figure 1, the labeling is shown in Figure 2. Suppose we are interested in  $dist_G(h,e)$ . We look up label(h) and label(e). label(h)  $\cap$  label(e) =  $\{e,a,g\}$ . Among these vertices, g has the smallest sum of d(h,g)+d(g,e)=1+2=3. Hence we return 3 as  $dist_G(h,e)$ . Note that although the distance d(h,e) recorded in label(h) is 4, which is greater than  $dist_G(h,e)$ , the correct distance is returned. If we want to find  $dist_G(a,g)$ , label(a)  $\cap$  label(g) =  $\{g\}$ . Hence  $dist_G(a,g)$  is given by d(a,g)+d(g,g)=3+0=3.

Query processing using the vertex labels is simple; however, it is not straightforward to see how the answer obtained is correct for every query. In the remainder of this section, we prove the correctness of the query answer obtained using the vertex labels.

We first define the concept of **max-level vertex**, denoted by  $v_{max}$ , of a shortest path, which is useful in our proofs. Given a shortest path from s to t in G,  $SP_G(s,t) = \langle s = v_1, v_2, \ldots, v_p = t \rangle$ ,  $v_{max}$  is the max-level vertex of  $SP_G(s,t)$  if  $v_{max}$  is a vertex on  $SP_G(s,t)$  and  $\ell(v_{max}) \geq \ell(v_i)$  for  $1 \leq i \leq p$ . The following lemma shows that  $v_{max}$  is unique in any shortest path.

LEMMA 3. Given two vertices s and t, if s and t are connected in G, then for any shortest path  $SP_G(s,t)$  between s and t, there exists a unique max-level vertex,  $v_{max}$ , of  $SP_G(s,t)$ .

PROOF. If s and t are connected in G, then at least one shortest path exists between s and t. Consider any such shortest path  $SP_G(s,t), \ v_{max}$  must exist on  $SP_G(s,t)$ . Now suppose to the contrary that  $v_{max}$  is not unique, i.e., there exists at least one other vertex v on  $SP_G(s,t)$  such that  $\ell(v_{max}) = \ell(v) = j$ , which also means that both  $v_{max}$  and v are in  $L_j$  and  $G_j$ . Since  $L_j$  is an independent set of  $G_j$ , there is no edge between  $v_{max}$  and v in  $G_j$ . Since  $v_{max}$  and v are on the same path  $SP_G(s,t)$ , they must be connected in  $G_j$  and the path connecting them must pass through some neighbor v of  $v_{max}$  or v in v0, where v1 is also on v2 is also on v3. Thus, v4 cannot be in v4 (otherwise the vertex independence property is violated) and hence v4 (v3) is the max-level vertex of v4.

Next we prove that LABEL(.) can be used to correctly answer P2P distance queries. Then, we show how label(.) possesses the essential information of LABEL(.) for the processing of distance queries.

Theorem 1. Given a P2P distance query with two input vertices, s and t, let  $\mathbb{X} = LABEL(s) \cap LABEL(t)$ , then  $dist_G(s,t) = \min_{w \in \mathbb{X}} \{dist_G(s,w) + dist_G(t,w)\}$  if  $\mathbb{X} \neq \emptyset$ , or  $dist_G(s,t) = \infty$  if  $\mathbb{X} = \emptyset$ .

PROOF. We first show that if  $SP_G(s,t)$  exists, then  $v_{max} \in \mathbb{X}$ . Consider a sequence of vertices,  $S = \langle s = u_1, u_2, \ldots, u_\alpha = v_{max} = v_\beta, \ldots, v_2, v_1 = t \rangle$ , extracted from  $SP_G(s,t)$ , such that  $\ell(u_1) < \ell(u_2) < \ldots < \ell(u_\alpha) = \ell(v_{max}), \, \ell(v_1) < \ell(v_2) < \ldots < \ell(v_\beta) = \ell(v_{max}), \, \text{and for } 1 \leq i < \alpha, \, \text{any vertex } w \, \text{between } u_i \, \text{and } u_{i+1} \, \text{on } SP_G(s,t) \, \text{has } \ell(w) < \ell(u_i), \, \text{and same for any vertex } \text{between } v_i \, \text{and } v_{i+1}. \, \text{Note that since } u_{i+1} \, \text{is the next vertex after } u_i \, \text{with } \ell(u_{i+1}) > \ell(u_i), \, \text{we have } \ell(w) \leq \ell(u_i), \, \text{and } \ell(w) \neq \ell(u_i) \, \text{by the vertex independence property.}$ 

Since  $u_i$  and  $u_{i+1}$  are connected, they must exist together in  $G_{\ell(u_i)}$ . Since there exists no other vertex w between  $u_i$  and  $u_{i+1}$  on  $SP_G(s,t)$  such that  $\ell(w) \geq \ell(u_i), \ u_i$  and  $u_{i+1}$  are not connected by any such w in  $G_{\ell(u_i)}$ . Thus, by Lemma 1, the edge  $(u_i,u_{i+1})$  must exist in  $G_{\ell(u_i)}$  for  $G_{\ell(u_i)}$  to preserve the distance between  $u_i$  and  $u_{i+1}$ , which means that for  $1 \leq j \leq \alpha, \ u_j$  is an ancestor of s and hence  $u_j \in LABEL(s)$ . Note that  $u_1 = s \in LABEL(s)$  if  $\alpha = 1$ . Similarly, we have  $v_i \in LABEL(t)$ , for  $1 \leq i \leq \beta$ . Thus,  $v_{max} = u_{\alpha} = v_{\beta} \in \mathbb{X}$  and hence  $dist_G(s,t) = dist_G(s,v_{max}) + dist_G(t,v_{max})$ .

The other case is that  $SP_G(s,t)$  does not exist, i.e., s and t are not connected, and we want to show that  $\mathbb{X}=\emptyset$ . Suppose on the contrary that there exists  $w\in\mathbb{X}$ . Then, it means that there is a path from s to w and from t to w, implying that s and t are connected, which is a contradiction. Thus,  $\mathbb{X}=\emptyset$  and  $dist_G(s,t)=\infty$  is correctly computed.  $\square$ 

Theorem 1 reveals two pieces of information that are essential for answering distance queries: the ancestor set and the distance to the ancestors maintained in LABEL(.). We first show that label(.) also encodes the same ancestor set of LABEL(.).

LEMMA 4. For each 
$$v \in V_G$$
,  $\mathcal{V}[label(v)] = \mathcal{V}[LABEL(v)]$ .

PROOF. First, we show that if  $w \in \mathcal{V}[LABEL(v)]$ , i.e., w is an ancestor of v, then  $w \in \mathcal{V}[label(v)]$ . According to the definition of ancestor, there exists a sequence  $S = \langle v = w_1, w_2, ..., w_p = w \rangle$ , such that  $\ell(w_1) < \ell(w_2) < ... < \ell(w_p)$ , and for  $1 \le i < p$ ,  $(w_i, w_{i+1}) \in E_{G_{\ell(w_i)}}$ . This definition implies that if  $w_i$  is currently in  $\mathcal{V}[label(v)]$ ,  $w_{i+1}$  will also be added to  $\mathcal{V}[label(v)]$  according to Definition 3. Since  $w_1 = v$  must be in  $\mathcal{V}[label(v)]$ , it follows that  $w = w_p$  is also in  $\mathcal{V}[label(v)]$ .

Next, we show that if  $w \in \mathcal{V}[label(v)]$ , then  $w \in \mathcal{V}[LABEL(v)]$ . First, we have  $v \in \mathcal{V}[label(v)]$ , v is also in  $\mathcal{V}[LABEL(v)]$ . Then, according to Definition 3, a vertex w is added to  $\mathcal{V}[label(v)]$  only if  $w \in adj_{G_{\ell(u)}}(u)$  for some u currently in  $\mathcal{V}[label(v)]$ , and  $\ell(w) > \ell(u)$ , and since u is an ancestor of v, it implies that w is an ancestor of v and hence  $w \in \mathcal{V}[LABEL(v)]$ .  $\square$ 

Next, we show that label(.) also possesses the essential distance information for correct computation of P2P distance.

LEMMA 5. Given a P2P distance query, s and t, let  $\mathbb{X} = label(s) \cap label(t)$ . If  $SP_G(s,t)$  exists, then  $v_{max} \in \mathbb{X}$ ,  $d(s,v_{max}) = dist_G(s,v_{max})$  and  $d(t,v_{max}) = dist_G(t,v_{max})$ .

PROOF. It follows from Lemma 4 that  $label(s) \cap label(t) = LABEL(s) \cap LABEL(t)$ . As the proof of Theorem 1 shows that  $v_{max} \in LABEL(s) \cap LABEL(t)$ , we also have  $v_{max} \in \mathbb{X}$ .

The proof of Theorem 1 defines a sequence,  $S = \langle s = u_1, u_2, \dots, u_{\alpha} = v_{max} = v_{\beta}, \dots, v_2, v_1 = t \rangle$ , extracted from

 $SP_G(s,t)$ . In particular, the proof shows that the edge  $(u_i,u_{i+1})$  exists in  $G_{\ell(u_i)}$  and  $\ell(u_{i+1}) > \ell(u_i)$ , for  $1 \le i < \alpha$ . Thus, according to Definition 3, we add the entry  $(u_{i+1},(d(s,u_i)+\omega_{G_{\ell(u_i)}}(u_i,u_{i+1})))$  to label(s). Since each  $\omega_{G_{\ell(u_i)}}(u_i,u_{i+1})$  preserves the distance between  $u_i$  and  $u_{i+1}$ , and  $d(s,u_1) = dist_G(s,u_1)$ , it follows that  $d(s,v_{max}=u_\alpha) = dist_G(s,v_{max}=u_\alpha)$ . Similarly, we have  $d(t,v_{max}) = dist_G(t,v_{max})$ .  $\square$ 

Finally, the following theorem states the correctness of query processing using label(.).

THEOREM 2. Given a P2P distance query, s and t,  $dist_G(s,t)$  evaluated by Equation 1 is correct.

PROOF. The proof follows directly from Theorem 1, Lemmas 4 and 5.  $\qed$ 

#### 4. A K-LEVEL VERTEX HIERARCHY

In Definition 1, we do not limit the height h of the vertex hierarchy, i.e., the number of levels in the hierarchy. This definition ensures that an independent set  $L_i$  can always be obtained for each  $G_i$ , for  $1 \leq i \leq h$ . However, when the given graph is massive, there are two problems associated with the height of the vertex hierarchy. First, as the number of levels h increases, the label size of the vertices at the lower levels (i.e., vertices with a smaller level number) also increases. Since vertex labels require storage space and are directly related to query processing, there is a need to limit the vertex label size. Second, as we will discuss in Section 5, the complexity of constructing the vertex hierarchy is linear in h. Thus, reducing h can also improve the efficiency of index construction.

In this section, we propose to limit the height h by a k-level vertex hierarchy, where k is normally much smaller than h, and discuss how the above-mentioned problems are resolved.

#### 4.1 Limiting the Height of Vertex Hierarchy

The main idea is to terminate the construction of the vertex hierarchy earlier at a level when certain condition is met. We first define the *k*-level vertex hierarchy.

DEFINITION 4 (K-LEVEL VERTEX HIERARCHY). Given a graph  $G = (V_G, E_G, \omega_G)$ , a vertex hierarchy structure  $\mathbb{H} = (\mathbb{L}, \mathbb{G})$  of G, and an integer k, where  $1 < k \le (h+1)$  and h is the number of levels in  $\mathbb{H}$ , a **k-level vertex hierarchy** structure of G is defined by a pair  $(\mathbb{H}_{< k}, G_k)$ , where  $\mathbb{H}_{< k}$  and  $G_k$  are defined as follows:

- $\mathbb{H}_{\leq k} = (\mathbb{L}_{\leq k}, \mathbb{G}_{\leq k})$  consists of the first (k-1) levels of  $\mathbb{H}$ , i.e.,  $\mathbb{L}_{\leq k} = \{L_1, \dots, L_{k-1}\}$  and  $\mathbb{G}_{\leq k} = \{G_1, \dots, G_{k-1}\}$ ;
- $G_k$  is the same  $G_k$  as the  $G_k$  in  $\mathbb{G}$ .

The k-level vertex hierarchy simply takes the first (k-1)  $L_i \in \mathbb{L}$ , for  $1 \leq i < k$ , and the first k  $G_i \in \mathbb{G}$ , for  $1 \leq i \leq k$ . We set the value of k as follows: let i be the first level such that  $(|G_i|/|G_{i-1}|) > \sigma$ , where  $\sigma$   $(0 < \sigma \leq 1)$  is a threshold for the effect of  $G_i$ ; then, k = i.

If k=(h+1), then  $\mathbb{H}_{< k}$  is simply  $\mathbb{H}$  and  $G_k$  is an empty graph. In practice, a value of  $\sigma$  that attains a reasonable indexing cost and storage usage will often give  $k\ll h$ .

For the k-level vertex hierarchy, we assign the level number  $\ell(v)=i$  for each vertex  $v\in L(i)$ , where  $1\leq i\leq (k-1)$ , while for each vertex  $v\in V_{G_k}$ , we assign  $\ell(v)=k$ . In this way, we can compute label(v) (or LABEL(v)) for each vertex  $v\in V_G$  in the same way as discussed in Section 3.2. Note that  $label(v)=\{(v,0)\}$  for each vertex  $v\in V_{G_k}$  since v has the highest level number among all vertices in  $V_G$ .

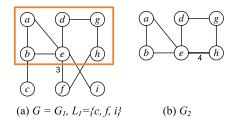


Figure 3: A k-level vertex hierarchy (k = 2)

EXAMPLE 5. Let us consider our running example in Figure 1, if we set k=2, there is only one level  $L_1$  in  $\mathbb{L}_{< k}$ , the graph  $G_2$  is the highest level graph and is not further decomposed. The k-level vertex hierarchy is shown in Figure 3. The maximum level of vertices is 2, since all vertices v in  $G_2$  are assigned  $\ell(v)=2$ . The labels for the vertices in  $L_1$  are shown in the following table.

label(c)	$\{(b,1),(c,0)\}$
label(f)	$\{(e,3),(f,0),(h,1)\}$
label(i)	$\{(e,1),(i,0)\}$

## 4.2 P2P Distance Querying by k-Level Vertex Hierarchy

According to Section 4.1,  $\ell(v)$  and label(v) computed from the k-level vertex hierarchy may be different from those computed from the original vertex hierarchy. However, we show later in this section that these labels are highly useful for they capture all the information that is essential from  $G - G_k$  for a continued distance search in  $G_k$ . Given a P2P distance query, s and t, we process the query according to whether s and t are in  $G_k$ . We have the following two possible types of queries.

**Type 1**:  $s \notin V_{G_k}$  and  $t \notin V_{G_k}$ , and either  $(\mathcal{V}[label(s)] \cap V_{G_k}) = \emptyset$  or  $(\mathcal{V}[label(t)] \cap V_{G_k}) = \emptyset$ . Type 1 queries are evaluated by Equation 1.

**Type 2**: queries that are not Type 1. Type 2 queries are evaluated by a *label-based bi-Dijkstra search* procedure.

We have discussed query processing by Equation 1 in Section 3.3. We now discuss how we process Type 2 queries as follows.

#### 4.2.1 Label-based bi-Dijkstra Search

We describe a bidirectional Dijkstra's algorithm that utilizes vertex labels for effective pruning. The algorithm consists of two main stages: (1) initialization of distance queues and pruning condition, and (2) bidirectional Dijkstra search.

As shown in Algorithm 1, we first initialize a *forward* and a *reverse* min-priority queue, FQ and RQ, which are to be used for running Dijkstra's single-source shortest path algorithm from s and t, respectively. For any vertex  $v \in V_{G_k}$ , if  $(v, d(s, v)) \in label(s)$ , we add (v, d(s, v)) to FQ with d(s, v) as the key. For all other vertices in  $V_{G_k}$  but not in label(s), we add the record  $(v, \infty)$  to FQ. Similarly, we initialize RQ.

The vertex labels can also be used for pruning the search space. If there exists a path between s and t that passes through some vertex  $w \in (V_G - V_{G_k} - \{s, t\})$ , then Lines 5-6 initializes  $\mu$  as the minimum length of such a path. Note that  $\mu \ge dist_G(s, t)$ .

We now describe Stage 2 of the query processing. We run Dijkstra's algorithm simultaneously from s and t by extracting the vertex v with the minimum key from FQ or RQ (Line 9). Let (v, d(x, v)) be the extracted record, where x = s if the record

#### Algorithm 1: Label-based bi-Dijkstra Search

```
Input : s, t, label(s), label(t), G_k
   Output : dist_G(s,t)
    // Stage 1: initialization of distance queues
        and pruning condition
    // FQ (RQ): forward (reverse) min-priority
 1 initialize FQ with the set \{(v, d(s, v)) : v \in V_{G_k},
    (v, d(s, v)) \in label(s), with d(s, v) as the key;
2 initialize RQ with the set \{(v,d(t,v)):v\in V_{G_k},
   (v, d(t, v)) \in label(t), with d(t, v) as the key;
3 \forall v \in V_G and v not in FQ(RQ), insert (v, \infty) into FQ(RQ);
    // \mu: shortest distance from s to t found so
        far
    //~\mu is used for pruning in Stage 2
4 \mu \leftarrow \infty;
5 \mathbb{X} \leftarrow label(s) \cap label(t);
6 if \mathbb{X} \neq \emptyset then \mu \leftarrow \min_{w \in \mathbb{X}} \{d(s, w) + d(w, t)\};
    // Stage 2: bidirectional Dijkstra search
7 S \leftarrow \emptyset:
   while both FQ and RQ are not empty, and
    (\min(FQ) + \min(RQ)) < \mu \, \mathbf{do}
        (v, d(x, v)) \leftarrow extract-min(FQ, RQ);
                                                      // x=s or x=t
        let x' = t if x = s, and x' = s if x = t;
10
        if \langle v, dist_G(x, v) \rangle is not in S then
11
         \bigsqcup insert \langle v, dist_G(x, v) \rangle into S;
12
13
        foreach u \in adj_{G_k}(v) do
             if d(x,u) > \widetilde{d(x,v)} + \omega_{G_k}(v,u) then
14
15
                 d(x, u) \leftarrow d(x, v) + \omega_{G_k}(v, u);
                 update d(x, u) in FQ (if x = s) or RQ (if x = t);
16
                 if \langle u, dist_G(x', u) \rangle is in S then
17
18
                   \mu \leftarrow \min\{\mu, d(x, u) + dist_G(x', u)\};
19 return \mu;
```

is extracted from FQ and x=t otherwise. At this point, Dijkstra's algorithm guarantees that the distance from x to v is found, i.e.,  $d(x,v)=dist_G(x,v)$ . Then, in Lines 13-18, the distance from x to every neighbor u of v in  $G_k$  is updated, if u is still in FQ (if x=s) or RQ (if x=t).

In addition to starting the search in both directions from s and t in Dijkstra's algorithm, we also add a pruning condition in Line 8 that requires the sum of the minimum keys of FQ and RQ to be less than  $\mu$ . If this sum is not less than  $\mu$ , then it means that no path from s to t of a shorter distance than  $\mu$  can be found (proved in Theorem 4) and hence we return  $dist_G(s,t) = \mu$ .

To improve the pruning effect so as to converge the search quickly, we keep updating  $\mu$  whenever d(x,u) is updated if  $dist_G(x',u)$  has been found (Lines 17-18), since u is a potential vertex on  $SP_G(s,t)$ . We use a set S to keep a set of vertices whose distance from s or t has been found. Whenever  $dist_G(x,v)$  is found for a vertex v, if v is not yet in S, we insert v, together with  $dist_G(x,v)$ , into S.

We give an example to illustrate how queries are processed as follows.

Example 6. Let us consider Example 5. Suppose we need to process a distance query between vertices c and i, i.e. s=c, t=i. In label(c), b is in  $G_k$ , and therefore we enter (b,d(c,b)=1) into FQ. In label(i), e is in  $G_k$ , hence we enter (e,d(i,e)=1) into RQ.  $label(c) \cap label(i) = \phi$ , hence  $\mu = \infty$  after Stage 1 of Algorithm 1. In Stage 2, let us extract (b,1) from FQ first, (b,1) is inserted into S, and we enter (a,2), (e,2), into FQ. Next we extract (e,1) from RQ, and insert (e,1) into S. (a,2), (d,2),

(b,2) are entered into RQ. Since b is in S, we update  $\mu$  to 2+1=3. At this point  $(min(FQ)+min(RQ))>\mu$  and we return  $dist_G(c,i)=3$ .

#### 4.2.2 Correctness

We now prove the correctness of query processing by the k-level vertex hierarchy. We first prove the correctness for processing Type 1 queries.

THEOREM 3. Given a P2P distance query, s and t, if the query belongs to Type 1, then  $dist_G(s,t)$  evaluated by Equation 1 is correct.

PROOF. First, we show that if the query belongs to Type 1, then  $SP_G(s,t)$  does not contain any vertex in  $V_{G_k}$ . Suppose on the contrary that  $SP_G(s,t)$  contains a vertex in  $V_{G_k}$ . Then, consider the sub-path of  $SP_G(s,t)$  from s to x, where x is the only vertex on the sub-path that is in  $V_{G_k}$ . Since  $SP_G(s,t)$  is a shortest path in G, this sub-path is a shortest path from s to x in G. Let  $SP_G(s,x)$  be the sub-path. Consider the query with two input vertices s and x; then, by similar argument as in the proof of Lemma 3 we have  $v_{max} = x$  on  $SP_G(s,x)$ , and by similar argument as in the proof of Lemma 5 we have  $x = v_{max} \in \mathcal{V}[label(s)]$ . A symmetric analysis on the sub-path from t to some vertex t0, where t1 is the only vertex on the sub-path that is in t2, shows that t3 is the only vertex on the sub-path (t)1. This contradicts the definition of Type 1 query that either t4 is the t5 of t6 or t7 or t8. Then, consider the query belongs to t8.

Now if  $SP_G(s,t)$  does not contain any vertex in  $V_{G_k}$ , then the query can be answered using only label entries of vertices from the first (k-1) levels of the vertex hierarchy. These entries will have identical occurrences and contents in the vertex labels at the first k levels of any vertex hierarchy  $\mathbb{H}_{< j}$ , where  $k \leq j \leq h+1$ , which is formed by limiting the height of a given  $\mathbb{H}$ . Thus, the correctness of query answer follows from Theorem 2.  $\square$ 

Note that Type 1 queries exist only if there exist more than one connected component in G such that all vertices in some connected component(s) have a level number lower than k.

Next we prove the correctness for processing Type 2 queries.

THEOREM 4. Given a P2P distance query, s and t, if the query belongs to Type 2, then  $dist_G(s,t)$  evaluated by the label-based bi-Dijkstra search procedure is correct.

PROOF. We have two cases: (1)  $SP_G(s,t)$  does not contain any vertex in  $V_{G_k}$ , or (2) otherwise.

If  $SP_G(s,t)$  does not contain any vertex in  $V_{G_k}$ , then  $dist_G(s,t)$  is computed in Lines 5-6 of Algorithm 1, or in other words by Equation 1. As explained in the proof of Theorem 3, the correctness of query answer follows from Theorem 2.

If  $SP_G(s,t)$  contains at least one vertex in  $V_{G_k}$ , then consider the two subpaths,  $SP_G(s,x)$  and  $SP_G(t,y)$ , defined in the proof of Theorem 3 (note that it is possible s=x and/or x=y and/or y=t).  $dist_G(s,x)$  and  $dist_G(t,y)$  can be answered using only label entries of vertices in  $\mathbb{L}_{< k}$  and their ancestors in  $G_k$  for  $(\mathbb{H}_{< k},G_k)$ . From the labeling mechanism, the occurrences and contents of such label entries will be identical in the labels of vertices in the first k levels of any vertex hierarchy  $\mathbb{H}_{< j}, \ k \leq j \leq h+1$ , which is formed by limiting the height of a given  $\mathbb{H}$ . Hence by Theorem 2,  $dist_G(s,x)$  and  $dist_G(t,y)$  are correctly initialized in Lines 1-3 of Algorithm 1. Thus, if we do not consider the pruning condition in Line 8, then Dijkstra's algorithm guarantees the distance from s (and t) to any vertex in  $G_k$  correctly computed, from which we can obtain  $dist_G(s,t)$ .

Now we consider query processing with pruning. Let  $\mu = \mu *$ , and  $min_f = \min(FQ)$  and  $min_r = \min(RQ)$ , when the search

stops. If  $\mu*$  is the value of  $\mu$  initialized in Line 6, then we must have  $x=y\in (label(s)\cap label(t))$  and hence  $\mu*=(dist_G(s,x)+dist_G(t,x))$ . Otherwise,  $\mu*$  is a value assigned to  $\mu$  in Line 18 and suppose to the contrary that there exists a shorter path between s and t with length p such that  $p<\mu*$ . Since the path passes through vertices in  $G_k$ , there must exist an edge (v,u) in  $G_k$  such that  $p=dist_G(s,v)+\omega_{G_k}(v,u)+dist_G(u,t)$ ,  $dist_G(s,v)<min_f$  and  $dist_G(u,t)<min_r$ . The existence of this edge is guaranteed because  $p<\mu* \leq (min_f+min_r)$ . Since  $dist_G(s,v)<min_f$  and  $dist_G(u,t)<min_r$ , by Dijkstra's algorithm, both  $dist_G(s,v)$  and  $dist_G(t,u)$  have been computed when the search stops. Thus,  $\mu$  should have been updated to a value not greater than p in Line 18 when the edge (v,u) was processed. This contradicts our assumption and hence  $\mu*=dist_G(s,t)$ .  $\square$ 

## 4.3 Handling Directed Graphs

To handle directed graphs, we need to make the following changes. Let us use (u,v) to indicate a directed edge from u to v in this subsection. The concept of independent set can be applied in the same way by simply ignoring the direction of the edges. However, for distance preservation, we create an augmenting edge (u,w) at  $G_i$  only if  $\exists v \in L_{i-1}$  such that  $(u,v),(v,w) \in E_{G_{i-1}}$ . We distinguish two types of ancestors for a vertex v: **in-ancestors** and **out-ancestors**. The definition of in-ancestors is similar to that of ancestors in undirected graphs, except that we only consider edges from higher-level vertices to lower-level vertices. Analogously, the definition of out-ancestors concerns edges going from lower-level vertices to higher-level vertices.

The labeling needs to handle two directions. For each vertex v, we need two types of labels defined as follows. The **in-label** of a vertex  $v \in V_G$ , denoted by  $LABEL_{in}(v)$ , is defined as  $LABEL_{in}(v) = \{(u, dist_G(u, v)) : u \in V_G \text{ is an in-ancestor of } v\}$ . The **out-label** of a vertex  $v \in V_G$ , denoted by  $LABEL_{out}(v)$ , is defined as  $LABEL_{out}(v) = \{(u, dist_G(v, u)) : u \in V_G \text{ is an out-ancestor of } v\}$ .

Given a P2P distance query with two input vertices, s and t, we compute  $\mathbb{X} = LABEL_{out}(s) \cap LABEL_{in}(t)$  and then answer the query in the same way as given in Equation 1.

#### 5. ALGORITHMS

In this section, we present the algorithms for index construction (i.e., vertex hierarchy construction and vertex labeling) and query processing using the vertex labels. In recent years, due to the proliferation of many massive real world networks, there has been an increasing interest in algorithms that handle large graphs. For processing large graphs that cannot fit in main memory, I/O cost usually dominates. Thus, we propose I/O-efficient algorithms, from which the in-memory algorithms can also be easily devised.

For the analysis of the I/O complexity in this section, we define the following notation [5]. Let  $scan(N) = \Theta(N/B)$  and  $sort(N) = \Theta(\frac{N}{B}\log_{M/B}\frac{N}{B})$ , where N is the amount of data being read or written from/to disk, M is the main memory size, and B is the disk block size  $(1 \ll B \leq M/2)$ .

#### 5.1 Algorithm for Index Construction

Although the vertex hierarchy, except  $G_k$ , is not required for query processing, it is needed for vertex labeling. The vertex hierarchy consists of two components,  $\mathbb{L}$  and  $\mathbb{G}$ ; thus we have two main steps: (1) computing each independent vertex set  $L_i \in \mathbb{L}$ , and (2) constructing each distance-preserving graph  $G_i \in \mathbb{G}$ . We first describe these two steps, followed by the construction of the overall vertex hierarchy, and finally the vertex labeling.

#### **Algorithm 2:** Constructing $L_i$

```
Input : A graph G_i = (V_{G_i}, E_{G_i}, \omega_{G_i})
   Output: L_i and ADJ(L_i) = \{adj_{G_i}(v) : v \in L_i\}
 1 allocate a buffer for L_i and ADJ(L_i), and a buffer for L';
2 G_i' \leftarrow G_i;
 3 sort adj_{G'_i}(v) in G'_i in ascending order of deg_{G'_i}(v);
 4 foreach adj_{G'}(u) read in G'_i do
5
        if u \not\in L' then
             insert u into L_i, and insert adj_{G'_i}(u) into ADJ(L_i);
7
             foreach v \in adj_{G'_{i}}(u) do
8
               if v \not\in L' then insert v into L';
        if buffer for L_i and ADJ(L_i) is full then flush the buffer;
        if buffer for L' is full then
10
11
             scan G'_i to delete all v \in L' and adj_{G'_i}(v), and clear L';
```

#### **Algorithm 3:** Constructing $G_i$

```
Input : G_{i-1}, L_{i-1} and ADJ(L_{i-1})

Output : G_i

1 G_i \leftarrow G_{i-1};

2 remove from G_i all v \in L_{i-1} and adj_{G_{i-1}}(v);

3 E_A \leftarrow \emptyset;

4 foreach adj_{G_{i-1}}(v) \in ADJ(L_{i-1}) do

5 foreach u, w \in adj_{G_{i-1}}(v), where u < w do

6 insert into E_A the edges (u, w) and (w, u), with \omega_{G_i}(u, w) = \omega_{G_i}(w, u) = (\omega_{G_{i-1}}(u, v) + \omega_{G_{i-1}}(v, w));

7 sort the edges in E_A by vertex ID's;

8 scan E_A and G_i to add each edge (u, w) \in E_A to G_i, or update \omega_{G_i}(u, w) with the smaller weight if (u, w) already exists in G_i;
```

#### 5.1.1 Constructing $L_i$

We want to maximize the size of each  $L_i$  as this helps to minimize the number of levels h and hence also minimizes the vertex label size. However, maximizing  $L_i$  means computing the maximum independent set of  $G_i$ , which is an NP-hard problem.

We adopt a greedy strategy to approximate the set of maximum independent set of  $G_i$  by selecting the vertex with minimum degree at each step [20], since small degree vertices have smaller number of dependent (i.e., adjacent) vertices and hence more vertices are left as candidates for independent set at the next step. Moreover, the greedy algorithm can also be easily extended to give an I/O-efficient algorithm that handles the case when  $G_i$  is too large to fit in main memory, as described in Algorithm 2.

The algorithm computes an independent set  $L_i$  of  $G_i$ , together with the adjacency lists of the vertices in  $L_i$ , denoted by  $ADJ(L_i)$ . We use  $ADJ(L_i)$  to construct  $G_{i+1}$  in Section 5.1.2. To compute  $L_i$ , we also keep those vertices that have been excluded from  $L_i$  in the algorithm, as denoted by L'. We use a buffer to keep the current  $L_i$  and  $ADJ(L_i)$ , and another buffer to keep L'.

The algorithm first makes a copy of  $G_i$ , let it be  $G_i'$ , and then sorts the adjacency lists in  $G_i'$  in ascending order of the vertex degrees (i.e., the sizes of the adjacency lists). Then, we read  $G_i'$  in this sorted order, i.e., the adjacency lists of vertices with smaller degrees are read first. For each  $adj_{G_i'}(u)$  read, if u is not in L', we include u into  $L_i$  and add  $adj_{G_i'}(u)$  to  $ADJ(L_i)$ . Meanwhile, we exclude all vertices in  $adj_{G_i'}(u)$  from  $L_i$  because of their dependence with u, i.e., we add these vertices to L'. The algorithm terminates when  $adj_{G_i'}(u)$  for all u in  $G_i'$  are read.

If  $G_i$  is very large, it is possible that  $L_i$  and  $ADJ(L_i)$  are too

large to be kept by a memory buffer. We can simply write the current  $L_i$  and  $ADJ(L_i)$  in the buffer to disk, and then clear the buffer for new contents of  $L_i$  and  $ADJ(L_i)$ . However, when the buffer for L' is full, we cannot simply flush the buffer since it is possible that  $\exists u \in L', adj_{G'_i}(u)$  has not been read yet. To tackle this without incurring random disk accesses, we scan  $G'_i$  to remove all the vertices currently in L', together with their adjacency lists, from  $G'_i$ , because these vertices have already been excluded from  $L_i$ . Then, we clear the buffer for L'.

If  $G_i'$  can be resident in main memory, Lines 10-11 of Algorithm 2 are not necessary and we only need to scan  $G_i'$  once. If  $G_i'$  is resident on disk, it is easy to see that only sequential scans of  $G_i'$  are needed and expensive random disk access is avoided.

Algorithm 2 takes  $sort(|G_i|)$  I/Os to sort  $G_i$ . If |L'| < M, we need another  $scan(|G_i|)$  I/Os to read  $G_i$ . Otherwise,  $O(|L'|/M) * scan(|G_i|)$  I/Os are required.

#### 5.1.2 Constructing $G_i$

After obtaining  $L_{i-1}$  and  $ADJ(L_{i-1})$ , we use them to construct  $G_i$ . As shown in Algorithm 3, we first initialize  $G_i$  by removing the occurrences of all vertices in  $L_{i-1}$ , together with their adjacency lists, from  $G_{i-1}$ . However, the resultant  $G_i$  may not satisfy the distance preservation property. As discussed in Section 3.1, the violation to this property can be fixed by the creation of a set of augmenting edges. We create these augmenting edges from  $ADJ(L_{i-1})$  as follows.

When a vertex  $v \in L_{i-1}$ , together with  $adj_{G_{i-1}}(v)$ , is removed from  $G_{i-1}$  to form  $G_i$ , what is missing in  $G_i$  is the path  $\langle u, v, w \rangle$  for any  $u, w \in adj_{G_{i-1}}(v)$ , where u < w (i.e., u is ordered before w). Thus, to preserve the distance we only need to create the augmenting edge (u, w), and symmetrically (w, u) for undirected graphs, with weight  $(\omega_{G_{i-1}}(u, v) + \omega_{G_{i-1}}(v, w))$ .

We create all such augmenting edges in Lines 4-6 of Algorithm 3 and store them in an array  $E_A$ . Then, we sort the edges in  $E_A$  first in ascending order of the first vertex and then of the second vertex. Then, we scan both  $E_A$  and  $G_i$  (already sorted in its adjacency list representation), so that each edge in  $E_A$  is merged into  $G_i$ . If an edge in  $E_A$  is already in  $G_i$ , then its weight is updated to the smaller value of its weight recorded in  $E_A$  and in  $G_i$ .

If main memory is not sufficient, Line 2 of Algorithm 3 uses  $O(|L_{i-1}|/M) * scan(|G_{i-1}|)$  I/Os, if  $|E_A| < |G_i|$  then Lines 3-6 and 8 use  $scan(|G_i|)$  I/Os, and Line 7 uses  $sort(|G_i|)$  I/Os, else we may sort partial  $E_A$  each time it fills up memory and then scan  $G_i$ , so the IO cost is  $O(|E_A|/M)scan(|G_i|)$ .

#### 5.1.3 Constructing ( $\mathbb{L}$ , $\mathbb{G}$ )

The overall scheme to construct the vertex hierarchy,  $(\mathbb{L}, \mathbb{G})$ , is to start with the given  $G_1 = G$ , and keep repeating the two steps of computing  $L_i$  (Algorithm 2) and constructing  $G_i$  (Algorithm 3) until we reach a level k (see Section 4.1 for the value of k).

#### 5.1.4 Top-Down Vertex Labeling

Definition 3 essentially defines a procedure for computing label(v) for each  $v \in V_G$ . However, a careful analysis will show that such a procedure, if implemented directly as it is described, involves much redundant processing as implied by the following corollary of Lemma 4.

COROLLARY 1. Given a vertex  $v \in L_i$ , we have  $\mathcal{V}[label(v)] = \{v\} \cup (\bigcup_{u \in adj_{G_i}(v)} \mathcal{V}[label(u)])$ .

PROOF. By Definition 3,  $\forall u \in adj_{G_i}(v)$ , u will be included into  $\mathcal{V}[label(v)]$ . From the result of Lemma 4, we have  $\forall u \in$ 

#### Algorithm 4: Top-Down Vertex Labeling

```
Input : (\mathbb{L}, \mathbb{G})
    Output : label(v), \forall v \in V_G
    // Initialization of vertex labels
 1 for i = 1, ..., k - 1 do
        foreach v \in L_i do
         label(v) \leftarrow \{(v,0)\} \cup \{(u,\omega_{G_i}(v,u)) : u \in adj_{G_i}(v)\};
 4 \forall v \in V_{G_k}: label(v) \leftarrow \{(v,0)\};
    // Top-down vertex labeling
 5 for i = k - 1, ..., 1 do
        allocate buffer B_L and load label(v), for each v \in L_i, in B_L;
        allocate buffer B_U and load label(v), for each v \in L_j for
        i < j < k and for each v \in V_{G_k}, in B_U;
8
        foreach block B_L do
             \textbf{for each} \ block \ B_U \ \textbf{do}
 9
10
                  foreach label(v) in B_L do
11
                      foreach label(u) in B_U do
                           if (u, d(v, u)) \in label(v) then
12
                                foreach (w,d(u,w)) \in label(u) do
13
14
                                     if (w, d(v, w)) \not\in label(v) then
15
                                          add (w, d(v, u) + d(u, w)) to
                                          label(v);
16
                                     else
                                          d(v, w) =
17
                                          \min(d(v, w), d(v, u) + d(u, w));
```

 $\mathcal{V}[label(v)],\ u$  is an ancestor of v by Definition 2. In the same way, we have  $\forall w \in \mathcal{V}[label(u)],\ w \in \mathcal{V}[label(v)]$  since w is then also an ancestor of v. Thus,  $\forall u \in adj_{G_i}(v), \mathcal{V}[label(u)] \subseteq \mathcal{V}[label(v)].$ 

Next,  $\forall w \in \mathcal{V}[label(v)] \setminus \{v\}$ ,  $w \in \mathcal{V}[label(u)]$  for some  $u \in adj_{G_i}(v)$  because w is included into  $\mathcal{V}[label(v)]$  from some u by Definition 3, and by the same procedure w will be included into  $\mathcal{V}[label(u)]$  when we compute label(u).  $\square$ 

Corollary 1 implies that label(v) can be computed from label(u), for each  $u \in adj_{G_i}(v)$ , instead of from scratch. Based on this, we design a more efficient top-down algorithm for vertex labeling as shown in Algorithm 4.

The algorithm consists of two stages: initialization of vertex labels and top-down vertex labeling by block nested loop join, discussed as follows.

According to Corollary 1, we only need to add (v,0) and  $(u,\omega_{G_i}(v,u))$  for all  $u\in adj_{G_i}(v)$  to label(v), and then derive other entries of label(v) from label(u) in the top-down process. For each  $v\in V_{G_k}$ , however, we only need to add (v,0) to label(v) since each  $v\in V_{G_k}$  has only one ancestor, i.e., v itself.

After the initialization, we compute the labels for the vertices starting from the top levels to the bottom levels, i.e., from level (k-1) down to level 1. We assume that the set of labels at each level may not be able to fit in main memory and hence use block nested loop join to find the matching labels, i.e., label(u) for each  $u \in adj_{G_i}(v)$  when we process v at level i. Note that if  $u \in adj_{G_i}(v)$ , then  $(u,d(v,u)) \in label(v)$  by the initialization. Thus, as shown in Lines 11-16, we derive the entries of other ancestors of v from label(u) directly, which essentially follows the rule specified in Definition 3.

The complexity of the algorithm is apparently dominated by the top-down process. Let  $b_L(i) = |\{label(v) : v \in L_i\}|, \text{ and } b_U(i) = |\bigcup_{i < j < k} \{label(v) : v \in L_j\} \cup \{label(v) : v \in V_{G_k}\}|.$ 

The I/O complexity for the block nested loop join is given by  $(b_L(i)/M) * (b_U(i)/B)$ . Thus, the I/O complexity of Algorithm 4 is given by  $O(\sum_{i=1}^{k-1} ((b_L(i)/M) * (b_U(i)/B)))$ .

#### 5.2 Algorithm for Query Processing

For processing large datasets, the vertex labels may not fit in main memory and are stored on disk. The entries in each label(v) are stored sequentially on disk and are sorted by the vertex ID's of the ancestors of v. Thus,  $label(s) \cap label(t)$  involves simple sequential scanning of the entries in label(s) and label(t). From our experiments, the vertex labels are small in size and retrieving a vertex label from disk takes only one I/O. The CPU time for query processing comes mostly from the bi-Dijkstra search. For a graph G=(V,E), a binary heap can be used and Dijkstra's algorithms runs in  $O((|E|+|V|)\log |V|)$  time.

#### 6. EXPERIMENTAL EVALUATION

We evaluate the performance of our method and compare with other related methods for processing P2P distance queries [22, 38]. All methods tested were programmed in C++ and compiled with the same compiler. All experiments were run on a computer with an Intel 3.3 GHz CPU, 4GB RAM and a 7200 RPM SATA hard disk, running Ubuntu 11.04 Linux OS.

We use both undirected and directed real datasets. For the undirected datasets: BTC is a semantic graph converted from the Billion Triple Challenge 2009 RDF dataset (vmlion25.deri.ie/), where each vertex represents an object such as a person, a document, and an event, and each edge represents the relationship between two nodes such as "has-author", "links-to", and "has-title". Web (barcelona.research.yahoo.net/webspam) is a subgraph of the UK Web graph, where vertices are pages and edges are hyperlinks. The original graph  $\vec{G}$  is directed and converted into undirected graph G as follows: if two vertices are reachable from each other within w hops in  $\vec{G}$ , where  $w \in \{1, 2\}$ , they have an undirected edge with weight w in G. Since there are many connected components in G, we extract the largest connected component. As-Skitter is an Internet topology graph from traceroutes run daily in 2005 (www.caida.org/tools/measurement/skitter). Email-Enron is the communication network from Enron. Ca-Astroph is the collaboration network of Arxiv Astro Physics. The homo and erdos datasets are a biological network and a social network from [38]. For the directed graphs: ukweb is a subgraph of the UK Web graph. The wiki-talk graph is a communication network from Wikipedia. Email-EuAll is the email network from a EU research institution. Soc-sign-slashdot and soc-Epinions are social networks. The p2p graph is the Gnutella peer to peer network. Cit-HepPh is the Arxiv High Energy Physics paper citation network. The wiki-vote graph is the Wikipedia who-votes-on-whom network. More details of the following datasets can be found in (snap.stanford.edu): as-Skitter, email-Enron, aa-Astroph, wiki-talk, email-EuAll, soc-signslashdot, soc-Epinions, p2p, cit-HepPh, and wiki-vote. We list the datasets in Table 1.

#### **6.1** Comparison with Other Methods

We compare with two most recent works on point-to-point distance querying, **HCL** [22] for directed graphs and **TEDI** [38] for undirected graphs. In [22, 38], HCL and TEDI were shown to outperform other existing methods for distance querying in directed and undirected graphs, respectively. Since IS-Label uses bidirectional Dijkstra search (**BDIJ**) in  $G_k$ , we also report the results of BDIJ on the original graph G as a reference. We use  $\sigma = 0.95$  as our default threshold in IS-Label to obtain  $G_k$ , i.e.,

	V	E	Avg. deg	Max. deg	Disk size
Undirected graphs					
BTC	164.7M	361.1M	2.19	105,618	5.6 GB
Web	6.9M	113.0M	16.40	31,734	1.1 GB
as-Skitter	1.7M	22.2M	13.08	35,455	200 MB
Email-Enron	37K	368K	10.02	1,383	2.7MB
ca-Astroph	19K	396K	21.10	504	2.8MB
homo	7K	40K	5.64	157	0.3MB
erdos	7K	24K	3.42	507	0.2MB
Directed graphs					
ukweb	105.9M	297.4M	2.81	78,228	7.4GB
wiki-talk	2.4M	5.0M	2.10	100,022	104.2MB
Email-EuAll	265K	419K	1.58	7,631	8.6MB
soc-sign-slashdot	77K	517K	6.68	2,532	8MB
soc-Epinions	76K	509K	6.71	3,035	7.5MB
p2p	63K	148K	2.36	78	2.8MB
cit-HepPh	35K	421K	12.20	846	6.3MB
wiki-vote	7K	104K	14.57	893	1.4MB

Table 1: Real datasets

when  $(|G_i|/|G_{i-1}|) > \sigma$ , we set k = i. To assess query performance, we randomly generate 1000 queries in each dataset and compute the average query time.

Table 2 reports both the indexing performance and query performance of all the methods. The results clearly show that IS-Label significantly outperforms both HCL and TEDI in all aspects. First, IS-Label is far more scalable than HCL and TEDI. IS-Label can process graphs up to three and four orders of magnitude larger than those HCL and TEDI can handle. For most of the graphs tested, we were not able to obtain the result for HCL and TEDI due to the prohibitively high cost of all-pairs shortest path computation. Second, even for processing those small graphs which HCL and TEDI can handle, both the indexing time and querying time of IS-Label are up to orders of magnitude shorter than those of HCL in all cases. TEDI is faster in indexing than IS-Label but TEDI is only able to handle very small graphs with only 7K vertices.

For the relatively smaller graphs, IS-Label obtains a complete vertex hierarchy, i.e., k=(h+1) and  $G_k$  is an empty graph, but the indexing process is still very fast. The label size is in general larger than when we have a non-empty  $G_k$ , but the largest overall label size is only around 1 GB which is certainly acceptable. Note that if storage space is critical, we can easily limit the height of the vertex hierarchy to obtain a smaller label size, as we have done for the large graphs. This shows the flexibility of our labeling scheme for processing graphs of different sizes and/or computing resources.

Compared with BDIJ, IS-Label is significantly faster for processing all datasets. The need for an index becomes clearer for processing larger graphs. For processing the datasets BTC and ukweb, we could not obtain the result for BDIJ since the memory consumption of BDIJ exceeds the main memory capacity.

In conclusion, our labeling scheme is a big step forward in the development of an efficient index for answering point-to-point distance queries in real world general graphs (both directed and undirected). This is evident from the results that IS-Label is able to handle graphs up to three and four orders of magnitude larger than the largest graphs used to test HCL [22] and TEDI [38], respectively. Furthermore, even for processing small graphs, IS-Label also significantly outperforms the most recent work, HCL [22], in all aspects.

#### 6.2 Effect of Graph Density

In this experiment, we examine the effect of density on the performance of IS-Label. We generate two types of synthetic graphs using the graph generator provided by [39]: the *preferential attachment* model (modeling graphs with power-law degree distribution) [10], and the *small world* model (modeling graphs with short aver-

	k	$ V_{G_k} $	$ E_{G_k} $	label	Index size			Indexing time (s)			Query time (ms)			
Data graphs					IS-Label	HCL	TEDI	IS-Label	HCL	TEDI	IS-Label	HCL	TEDI	BDIJ
Undirected														
BTC	6	134K	16.4M	6.6	7.1GB	-	-	2057.98	-	-	6.35	-	-	-
Web	19	242K	14.5M	259.1	8.1GB	_	_	2034.07	_	-	28.39	-	-	108.53
as-Skitter	6	86K	8.5M	53.2	428.6MB	_	_	487.92	_	_	2.32	_	_	4.91
Email-Enron	78	0	0	784.1	137.7MB	46.4MB	_	36.58	51780	_	0.005	0.294	_	0.107
ca-Astroph	164	0	0	2605.7	233.5MB	78.4MB	_	238.56	22445	-	0.015	1.818	-	0.091
homo	75	0	0	466.7	15.7MB	9.4MB	27.9MB	16.70	2871	3.12	0.003	0.223	0.0014	0.024
erdos	17	0	0	27.7	1MB	2.2MB	1.9MB	2.93	1889	0.22	0.0008	0.012	0.0009	0.01
Directed											-			
ukweb	10	1.1M	54.5M	7.0	8.9GB	-	n.a.	10132.8	-	n.a.	19.796	-	n.a.	-
wiki-talk	4	14K	1.1M	1.5	85MB	_	n.a.	39.93	-	n.a.	0.011	-	n.a.	0.198
Email-EuAll	4	975	125K	1.0	8.0MB	_	n.a.	1.39	-	n.a.	0.008	-	n.a.	0.021
soc-sign-slashdot	215	0	0	1336.5	1GB	_	n.a.	439.47	-	n.a.	0.007	-	n.a.	0.048
soc-Epinions	216	0	0	1586.3	1.1GB	_	n.a.	517.41	_	n.a.	0.009	-	n.a.	0.079
p2p	322	0	0	896.3	536.3MB	_	n.a.	464.82	_	n.a.	0.004	-	n.a.	0.045
cit-HepPh	107	0	0	325	107.8MB	63.9MB	n.a.	44.41	40747	n.a.	0.002	0.246	n.a.	0.445
wiki-vote	69	0	0	176.2	12.1MB	2.6MB	n.a.	13.20	559	n.a.	0.001	0.018	n.a.	0.005

Table 2: Performance results of IS-Label, HCL, TEDI, and Bi-Dijkstra (BDIJ): the size of  $G_k$  and average number of entries per label, |label|, of IS-Label; and the total index size, total indexing time, and average query time of all methods.

age distance and small communities) [37]. We fix the graph size to 1 million vertices and vary the average degree of the vertices from 5 to 80.

We report the total label size for each average degree value in Figure 4. The indexing time and query time follow similar trend as the label size.

The results show that our label size is not significantly increased when the density increases for both preferential attachment and small-world models. The more rapid increase in the label size when the degree increases from 5 to 20 is because a larger k, i.e., more levels in the vertex hierarchy, is computed for smaller graphs. However, when the density becomes larger, the increase in the label size becomes small.

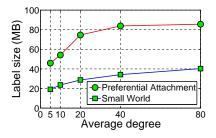


Figure 4: Performance results of density change

#### **6.3** Effect of k-Level Vertex Hierarchy

For handling large graphs, IS-Label restricts the number of levels in the vertex hierarchy to k in order to combat the increasing label size, and then run the bi-Dijsktra algorithm on  $G_k$ . In this experiment, we test the effect of k on the performance. In particular, we examine whether  $G_k$  is too dense for the bi-Dijsktra algorithm to be efficient.

We report the results in Table 3, where we use the two larger graphs BTC and Web to demonstrate the effect of k (the results on other datasets are similar). The value of k computed by our algorithm is 6 and 19 for BTC and Web, respectively. And we manually set  $4 \le k \le 8$  and  $15 \le k \le 23$  to test the effect.

The results show that for any two level number k1 and k2, where k1 < k2,  $G_{k2}$  is denser than that of  $G_{k1}$ . The increase in density is largely due to the decrease in the vertex number, but the overall size (in terms of both edge number and vertex number) of  $G_{k2}$  is

	k	V~	F ~	Label	Indexing	Otime-1	Otime-2
	n	$ V_{G_k} $	$ E_{G_k} $		U	`	_
				size	time (s)	(ms)	(ms)
BTC	4	232K	18.7M	3.8 GB	1422.10	3.59	0.06
BTC	5	167K	17.2M	4.9 GB	1574.19	4.77	0.05
BTC	6	134K	16.4M	7.1 GB	2057.98	6.31	0.04
BTC	7	114K	15.8M	11.2 GB	2147.93	7.83	0.04
BTC	8	100K	15.4M	18.1 GB	2711.81	9.09	0.04
Web	15	329K	17.8M	5.8 GB	1398.34	17.10	15.63
Web	17	280K	16.0M	7.1 GB	1729.28	19.57	13.65
Web	19	242K	14.5M	8.1 GB	2034.07	20.58	7.81
Web	21	211K	13.2M	9.0 GB	2437.78	23.43	7.15
Web	23	186K	12.2M	9.9 GB	2784.04	32.61	6.55

Table 3: Performance results of different k: the size of  $G_k$  and label, indexing time, Qtime-1 for the time taken to process the labels and Qtime-2 for the time to run bi-Dijsktra in  $G_k$ 

smaller than that of  $G_{k1}$ . Thus, as k increases, bi-Dijkstra runs on a denser but smaller graph  $G_{k2}$ . As shown by Qtime-2 in Table 3, bi-Dijkstra is still faster in  $G_{k2}$  than in  $G_{k1}$ , though  $G_{k2}$  is denser.

The overall query time, i.e., the sum of Qtime-1 and Qtime-2, increases as k increases. This is mainly due to the fact that the label size increases when k increases, i.e., the number of levels in the vertex hierarchy increases. Thus, the time to retrieve the labels from disk (leading to high I/O cost) and to intersect the label sets, i.e., Qtime-1, becomes more expensive. However, we note that if k is too small, it becomes very costly to run bi-Dijkstra in  $G_k$ . For example, it takes 108.53 ms to run bi-Dijkstra in  $G_0 = G$  for the Web graph, which is larger than the sum of Qtime-1 and Qtime-2 for any k shown in Table 3.

Finally, we can also see from the table that the value of k computed by our algorithm is effective. In fact, for the Web graph, k=19 computed by our algorithm is the optimal value.

#### 7. LIMITATIONS OF EXISTING WORK

We highlight the challenges of computing P2P distance by discussing existing approaches and their limitations.

## 7.1 Indexing Approaches

Cohen et al. [16] proposed the 2-hop labeling that computes for each vertex v two sets,  $L_{in}(v)$  and  $L_{out}(v)$ , where for each vertex  $u \in L_{in}(v)$  and  $w \in L_{out}(v)$ , there is a path from u to v and from v to w. The distances  $dist_G(u,v)$  and  $dist_G(v,w)$  are pre-computed. Given a distance query, s and t, the index ensures that  $dist_G(s,t)$  can be answered as  $\min_{v \in (L_{out}(s) \cap L_{in}(t))} \{dist_G(s,v) + dist_G(v,t)\}$ . However, com-

puting the 2-hop labeling, including the heuristic algorithms [15, 34], is very costly for large graphs.

Xiao et al. [40] exploit symmetric structures in an unweighted undirected graph to compress BFS trees to answer distance queries. However, the overall size of all the compressed BFS trees is prohibitively large even for medium sized graphs.

Wei [38] proposed an index based on a tree decomposition of an undirected graph G, where each node in the tree stores a set of vertices in G. The distance between each pair of vertices stored in each tree node is pre-computed, so that queries can be answered by considering the minimum distance between vertices stored on a simple path in the tree. However, the number of vertices stored in the root node is large and thus the pair-wise distances for these vertices are expensive to compute and require huge storage space. As a result, the method cannot scale to handle large graphs.

Jin et al. [22] proposed to use a spanning tree as a highway structure in a directed graph, so that distance from s to t is computed as the length of the shortest path from s to some vertex u, then from u via the highway (i.e., a path in the spanning tree) to some vertex v, and finally from v to t. Every vertex is given a label so that a set of entry points in the highway (e.g., u) and a set of exit points (e.g., v) can be obtained. However, the labeling requires all pairs shortest paths to be computed and is too costly for processing large graphs.

Cheng et al. [13] proposed the VC-index for computing the distances from a source vertex to all other vertices. The use of vertex cover in [13] has inspired the use of independent set in our method. VC-index can be used to answer P2P distance queries if we force the search from source s to stop when hitting target t. However, their method is not a labeling technique and much computation will be wasted in computing the distances from the source to many irrelevant vertices. There is also another method that uses vertex cover but is for answering k-hop reachability queries [14].

The problem of P2P distance querying has been well studied for road networks. Abraham et al. [2] recently proposed a hub-based labeling algorithm, which is the fastest known algorithm in the road network setting. Other fast algorithms such as [31], [17], and [9] are also based on the concept of highways to reduce the search space. However, it has been shown in [4] and [1] that the effectiveness of these methods relies on properties such as low VC dimensions and low highway dimensions, which are typical in road networks but may not hold for other types of graphs. Another approach is based on a concise representation of all pairs shortest paths [30, 32]. However, this approach heavily depends on the spatial coherence of vertices and their inter-connectivity. Tao et al. [35] proposed the k-skip shortest path on road networks, which is to return at least one out of every k consecutive vertices in a shortest path. While P2P distance querying has been quite successfully resolved for road networks, these methods are in general not applicable to graphs from other sources.

#### 7.2 Other Approaches

When the input graph is too large to fit in main memory, external memory algorithms can be used to reduce the high disk I/O cost. Existing external memory algorithms are mainly for computing single-source shortest paths [23, 27, 25, 26] or BFS [6, 7, 11, 24, 28], which are wasteful for computing P2P distance.

There are also a number of approximation methods [8, 19, 29, 33, 36] proposed to compute P2P distance. Although these methods have a lower complexity than the exact methods in general, they are still quite costly for processing large graphs, in terms of both preprocessing time and storage space. We focus on exact distance querying but remark that approximation can be applied on top of our method (e.g., on the graph  $G_k$  defined in Section 4).

#### 7.3 Methods with Similar Characteristics

We also want to specifically compare and contrast with several methods for road-networks that share some similar characteristics with IS-Label.

First, we consider the landmark approach proposed in [18], in which a set of landmarks L are selected and for each vertex, the distance to and from each landmark  $x \in L$  is precomputed. By triangle inequality,  $dist_G(s,t)$  is lower bounded by  $\max_{x\in L}\{|dist_G(s,x)-dist_G(t,x)|\}$ , which helps speed up bi-Dijkstra search. With the full vertex hierarchy in IS-Label, we also store pre-computed distances in labels, except that the labels can always give the exact value of  $dist_G(s,t)$  instead of a lower bound.

Next, we compare with the multilevel overlay graphs in [21] for road networks, where overlay graphs are built on top of shrinking sets S of vertices, preserving the distances among vertices in S. The overlay graphs can limit the search in a graph smaller than G. However, in building overlay graph for a vertex set S, each vertex in S undergoes a Dijkstra's single source shortest path search in G. The complexity is high and the empirical studies in [21] handled graphs with less than 500,000 vertices. While all overlay graphs are maintained in [21] for querying, we do not keep any graph for full vertex hierarchy and keep only  $G_k$  for k-level hierarchy.

Labeling technique is also used in the hub-based labeling algorithm (HL) [2], which is the fastest known algorithm for distance querying in road networks. As pointed out by the same authors in [3], for graphs other than road networks, the contraction hierarchy (CH) preprocessing in HL is not effective for general graphs. To address this problem they proposed hierarchical hub labeling (HHL) for other graph types [3]. Instead of the bottom up CH method, a top-down method was proposed for HHL, as inspired by [16]. HHL maintains a shortest path tree for every vertex to represent all uncovered shortest paths starting at each vertex. The computation and storage complexities of HHL are not scalable for handling large graphs. With a RAM of 96GB, HHL was tested only on preferential attachment graphs and small world graphs with |V| = 100,000and average degree 10. In contrast, our labeling technique accommodates I/O efficient algorithms that work with small RAM sizes, such as 4GB, and we can handle preferential attachment graphs and small world graphs with |V| = 1,000,000 and average degree 80.

#### 8. PATH QUERIES

In this section, we discuss the extension of our method to answer shortest-path queries. To answer a P2P shortest-path query, we need to keep some extra information in the vertex labels. When an augmenting edge (u,w) is created in  $G_i$  with  $\omega_{G_i}(u,w)=\omega_{G_{i-1}}(u,v)+\omega_{G_{i-1}}(v,w)$ , we also keep the intermediate vertex v along with the augmenting edge to indicate that the edge represents the path  $\langle u,v,w\rangle$ . Note that (u,v) and (v,w) are edges in  $G_{i-1}$ , which in turn can be augmenting edges. In the labeling process, instead of adding the entry (w,d(u,w)) to label(u), we also attach the intermediate vertex v (if any) for (u,w). Thus, the entry becomes a triple (w,d(u,w),v) (or  $(w,d(u,w),\phi)$ , if there is no intermediate vertex). Note that we keep the graph  $G_k$ , and thus the intermediate vertex of any augmenting edge in  $G_k$  is directly attached to the edge.

Given a query, s and t, if the query is of Type 1, the answer is determined by two label entries, (w,d(s,w),v) and (w,d(t,w),v'). If  $v \neq \phi$  (similarly for v'), we form two new queries (s,v) and (v,w). In this way, we recursively form queries until the intermediate vertex in a label entry is  $\phi$ . It is then straightforward to obtain the resulting path by linking all the intermediate vertices. If the

query is of Type 2, then the answer is determined by two label entries and a path in  $G_k$ . The subpaths from the two label entries are derived in the same way as we do for a Type 1 query. The path in  $G_k$  is expanded into the original path in G by forming new queries, "u and v" and "v and w", for any augmenting edge (u, w) with the intermediate vertex v. For each such query, the corresponding subpath is obtained as discussed above. The I/O complexity of the overall process is given by  $O(|SP_G(s,t)|)$ , where  $|SP_G(s,t)|$  is the number of edges on  $SP_G(s,t)$ .

#### 9. CONCLUSIONS

In this paper, we introduced an effective disk-based indexing method named IS-Label for distance and shortest path querying in large real-world graphs, both directed and undirected. There are two major ideas in our approach. Firstly, we developed an independent-set based vertex hierarchy and proved that it can guide the labeling process of vertices. Secondly, for massive graphs, we can limit the height of the hierarchy so that the label size can be controlled and our theoretical analysis show that based on the labels, we need only one in-memory bi-Dijkstra's search on the residual graph to obtain the final solution.

#### 10. ACKNOWLEDGEMENTS

We thank Yanyan Hsu for her help in the implementation of the directed version of the IS-Label algorithm. We thank Shumo Chu for his help in the use of the datasets BTC and Web. This work was supported by the CUHK RGC Direct Grant Allocation 2050483.

#### 11. REFERENCES

- [1] I. Abraham, D. Delling, A. Fiat, A. V. Goldberg, and R. F. F. Werneck. Vc-dimension and shortest path algorithms. In *ICALP* (1), pages 690–699, 2011.
- [2] I. Abraham, D. Delling, A. V. Goldberg, and R. F. F. Werneck. A hub-based labeling algorithm for shortest paths in road networks. In SEA, pages 230–241, 2011.
- [3] I. Abraham, D. Delling, A. V. Goldberg, and R. F. F. Werneck. Hierarchical hub labelings for shortest paths. In *Proceedings of the* 20th Annual European Conference on Algorithms (ESA), pages 24–35, 2012.
- [4] I. Abraham, A. Fiat, A. V. Goldberg, and R. F. F. Werneck. Highway dimension, shortest paths, and provably efficient algorithms. In SODA, pages 782–793, 2010.
- [5] A. Aggarwal and J. S. Vitter. The input/output complexity of sorting and related problems. *Commun. ACM*, 31(9):1116–1127, 1988.
- [6] D. Ajwani, R. Dementiev, and U. Meyer. A computational study of external-memory BFS algorithms. In SODA, pages 601–610, 2006.
- [7] D. Ajwani, U. Meyer, and V. Osipov. Improved external memory bfs implementation. In ALENEX, 2007.
- [8] S. Baswana and S. Sen. Approximate distance oracles for unweighted graphs in expected  $o(n^2)$  time. ACM Transactions on Algorithms, 2(4):557–577, 2006.
- [9] R. Bauer, D. Delling, P. Sanders, D. Schieferdecker, D. Schultes, and D. Wagner. Combining hierarchical and goal-directed speed-up techniques for dijkstra's algorithm. ACM Journal of Experimental Algorithmics, 15, 2010.
- [10] T. Bu and D. F. Towsley. On distinguishing between internet power law topology generators. In *INFOCOM*, 2002.
- [11] A. L. Buchsbaum, M. H. Goldwasser, S. Venkatasubramanian, and J. Westbrook. On external memory graph traversal. In SODA, pages 859–860, 2000.
- [12] L. Chang, J. Yu, L. Qin, H. Cheng, and M. Qiao. The exact distance to destination in undirected world. *The VLDB Journal*, pages 1–20, 2012 (Online First).
- [13] J. Cheng, Y. Ke, S. Chu, and C. Cheng. Efficient processing of distance queries in large graphs: a vertex cover approach. In SIGMOD Conference, pages 457–468, 2012.

- [14] J. Cheng, Z. Shang, H. Cheng, H. Wang, and J. X. Yu. K-reach: Who is in your small world. *PVLDB*, 5(11):1292–1303, 2012.
- [15] J. Cheng and J. X. Yu. On-line exact shortest distance query processing. In *EDBT*, pages 481–492, 2009.
- [16] E. Cohen, E. Halperin, H. Kaplan, and U. Zwick. Reachability and distance queries via 2-hop labels. SIAM J. Comput., 32(5):1338–1355, 2003.
- [17] R. Geisberger, P. Sanders, D. Schultes, and D. Delling. Contraction hierarchies: Faster and simpler hierarchical routing in road networks. In WEA, pages 319–333, 2008.
- [18] A. V. Goldberg and C. Harrelson. Computing the shortest path: A\* search meets graph theory. In *Proceedings of the Annual ACM-SIAM Symposium on Discrete Algorithms (SODA)*, pages 156–165, 2005.
- [19] A. Gubichev, S. J. Bedathur, S. Seufert, and G. Weikum. Fast and accurate estimation of shortest paths in large graphs. In CIKM, pages 499–508, 2010.
- [20] M. M. Halldórsson and J. Radhakrishnan. Greed is good: Approximating independent sets in sparse and bounded-degree graphs. *Algorithmica*, 18(1):145–163, 1997.
- [21] M. Holzer, F. Schulz, and D. Wagner. Engineering multilevel overlay graphs for shortest-path queries. ACM Journal of Experimental Algorithmics, 13(2.5), 2008.
- [22] R. Jin, N. Ruan, Y. Xiang, and V. E. Lee. A highway-centric labeling approach for answering distance queries on large sparse graphs. In SIGMOD Conference, pages 445–456, 2012.
- [23] V. Kumar and E. J. Schwabe. Improved algorithms and data structures for solving graph problems in external memory. In *IEEE Symp. on Parallel and Distributed Processing*, pages 169–177, 1996.
- [24] K. Mehlhorn and U. Meyer. External-memory breadth-first search with sublinear I/O. In ESA, pages 723–735, 2002.
- [25] U. Meyer. Via detours to I/O-efficient shortest paths. In Efficient Algorithms, pages 219–232, 2009.
- [26] U. Meyer and V. Osipov. Design and implementation of a practical i/o-efficient shortest paths algorithm. In ALENEX, pages 85–96, 2009.
- [27] U. Meyer and N. Zeh. I/O-efficient undirected shortest paths with unbounded edge lengths. In ESA, pages 540–551, 2006.
- [28] K. Munagala and A. G. Ranade. I/o-complexity of graph algorithms. In SODA, pages 687–694, 1999.
- [29] M. Potamias, F. Bonchi, C. Castillo, and A. Gionis. Fast shortest path distance estimation in large networks. In CIKM, pages 867–876, 2009
- [30] H. Samet, J. Sankaranarayanan, and H. Alborzi. Scalable network distance browsing in spatial databases. In SIGMOD Conference, pages 43–54, 2008.
- [31] P. Sanders and D. Schultes. Highway hierarchies hasten exact shortest path queries. In ESA, pages 568–579, 2005.
- [32] J. Sankaranarayanan, H. Samet, and H. Alborzi. Path oracles for spatial networks. PVLDB, 2(1):1210–1221, 2009.
- [33] A. D. Sarma, S. Gollapudi, M. Najork, and R. Panigrahy. A sketch-based distance oracle for web-scale graphs. In WSDM, pages 401–410, 2010.
- [34] R. Schenkel, A. Theobald, and G. Weikum. Hopi: An efficient connection index for complex xml document collections. In *EDBT*, pages 237–255, 2004.
- [35] Y. Tao, C. Sheng, and J. Pei. On k-skip shortest paths. In SIGMOD Conference, pages 43–54, 2011.
- [36] M. Thorup and U. Zwick. Approximate distance oracles. *J. ACM*, 52(1):1–24, 2005.
- [37] D. Watts and S. Strogatz. Collective dynamics of 'small-world' networks. *Nature*, 393(6684):440–442, 1998.
- [38] F. Wei. Tedi: efficient shortest path query answering on graphs. In SIGMOD Conference, pages 99–110, 2010.
- [39] H. Wu, J. Cheng, A. W.-C. Fu, and S. Chu. Generating massive graphs with limited memory. *Technical Report, Department of Computer Science and Engineering, The Chinese University of Hong Kong*, (CS-TR-2012-01):1–9, 2012.
- [40] Y. Xiao, W. Wu, J. Pei, W. Wang, and Z. He. Efficiently indexing shortest paths by exploiting symmetry in graphs. In *EDBT*, pages 493–504, 2009.